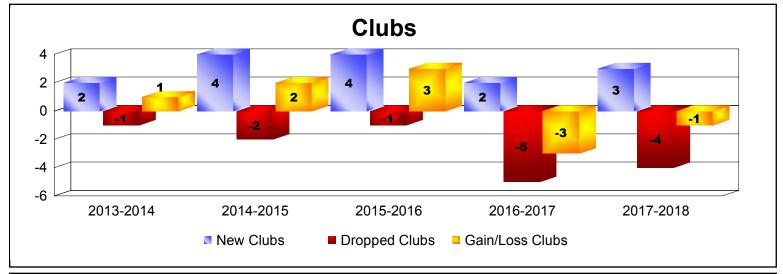
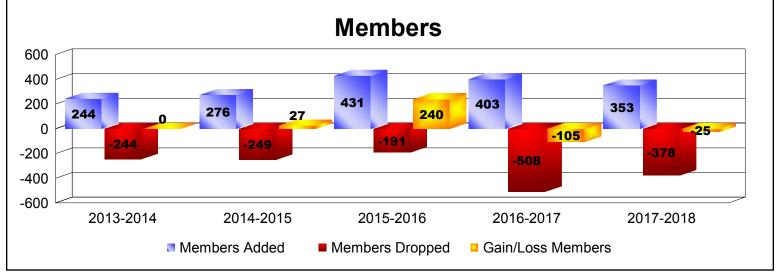
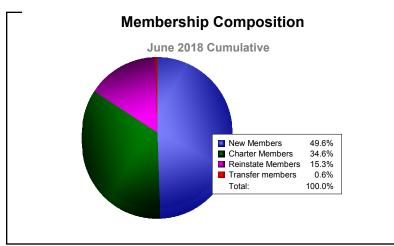
District G 2

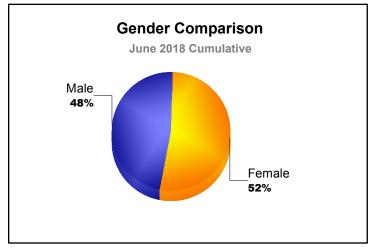
As of June 2018 Cumulative

Year	New Clubs	Dropped Clubs	Gain/ Loss Clubs	New Members	Charter Members	Reinstate Members	Transfer Members	Total Member Added	Total Members Dropped	Gain/ Loss Members
2013-2014	2	-1	1	137	81	25	1	244	-244	0
2014-2015	4	-2	2	145	111	18	2	276	-249	27
2015-2016	4	-1	3	326	90	14	1	431	-191	240
2016-2017	2	-5	-3	259	63	36	45	403	-508	-105
2017-2018	3	-4	-1	175	122	54	2	353	-378	-25
Average	3	-3	0	208	93	29	10	341	-314	27









MBR0065 Page 1 of 1 8/27/2018 9:21:47AM